MODEL : BBT 61047T TWIN BED

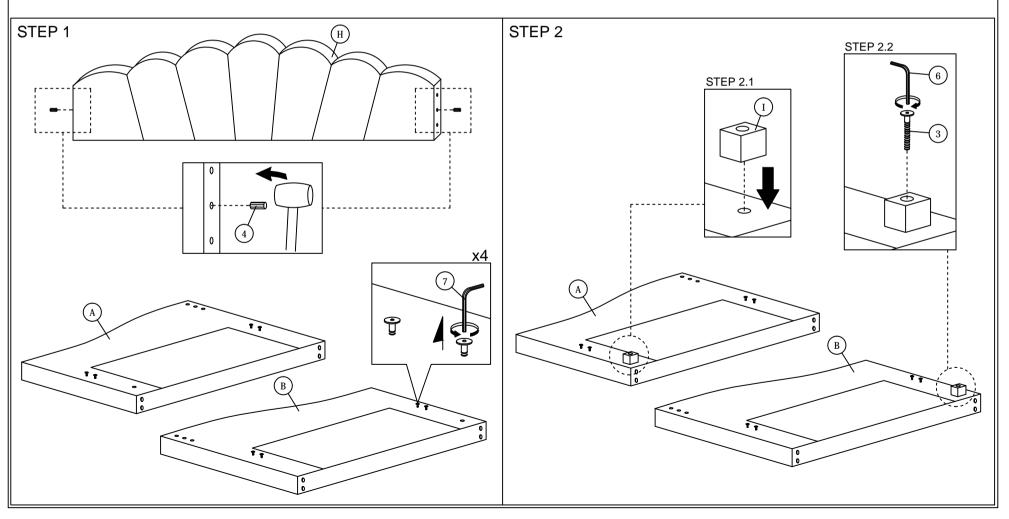
ASSEMBLY INSTRUCTIONS

Read this instruction carefully. See hardware and furniture part list for guidance. Be sure all parts are complete, before you assemble. Place all wooden furniture parts on a clean and flat soft surface to prevent from being scratched. Follow the figure to start assembling.

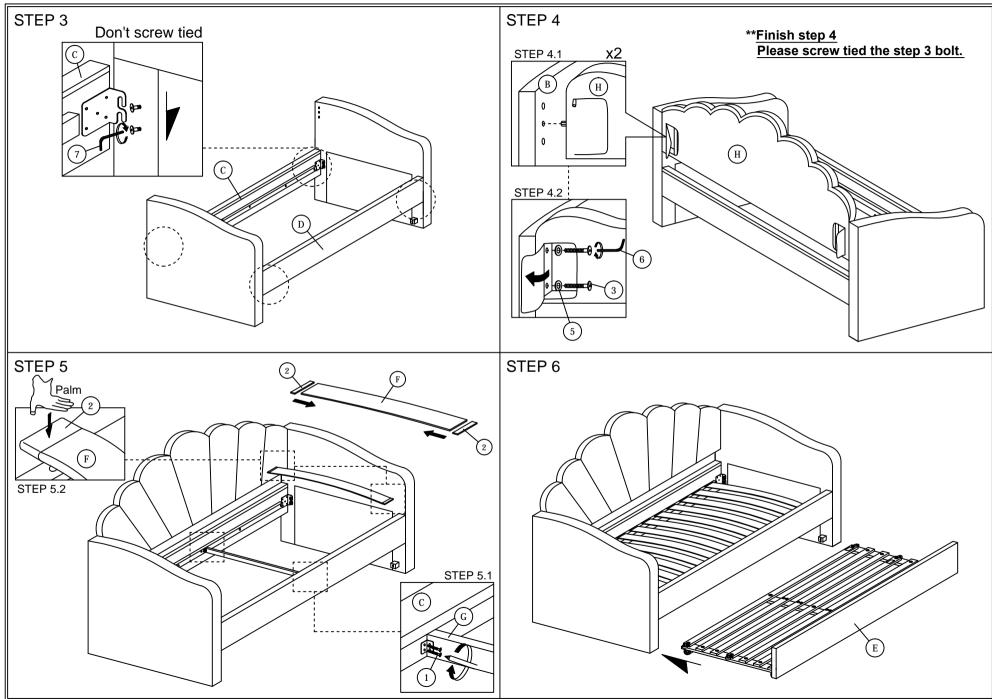
CAUTIONS : 1. Do not FULLY - TIGHTEN the nut or nut bolt until all nut or bolt is ready assembed. 2. Do not OVER - TIGHTEN the nut or bolt to avoid causing damages to the thread. 3. Keep all hardware parts out of reach of children.

NOTE : THE LIST AND QUANTITY SHOWN ARE FOR 1 UNIT ASSEMBLY. Tool needed : Screwdriver & Rubber Mallet (not provider).

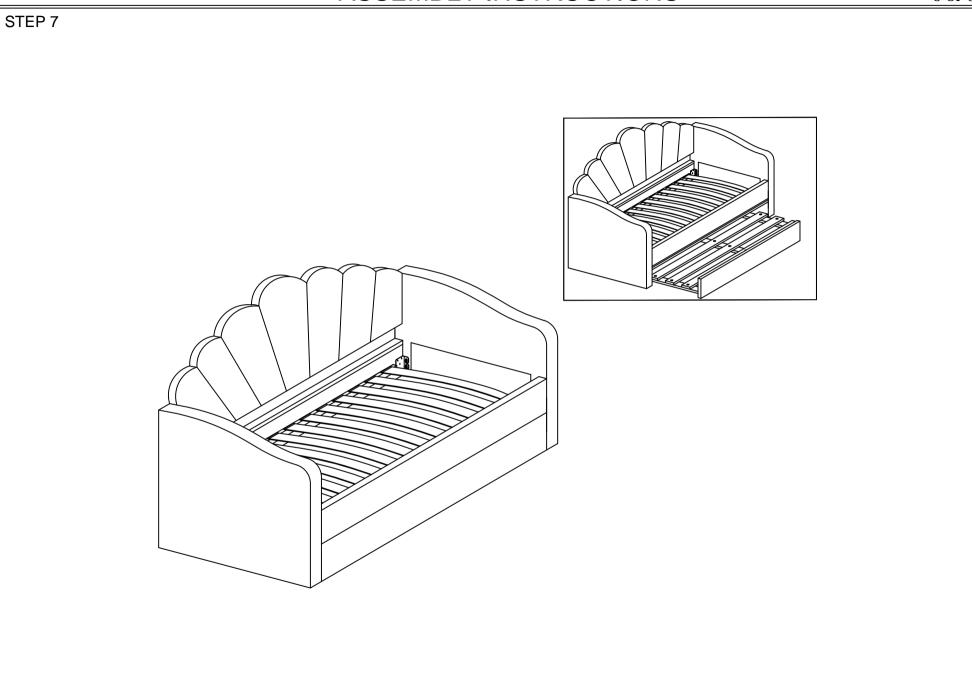
			I						
PART LIST			HARDWARE LIST						
ITEM	DESCRIPTION	QTY	ITEM	DESCRIPTION		QTY			
A	ARM (LEFT)	1 PC	1	WOOD SCREW M3.5 x 16mm		4 PCS			
В	ARM (RIGHT)	1 PC	2	BED SLAT SIDE FITTER		24 PCS			
С	SIDE RAIL (BACK)	1 PC	3	JCBC BOLT M6 x 50mm		6 PCS			
D	SIDE RAIL (FRONT)	1 PC	4	WOOD DOWEL M8 x 30mm	l	2 PCS			
E	TRUNDLE (FRONT RAIL)	1 PC	5	M6 FLAT WASHER	0	4 PCS			
F	BED SLAT	12 PCS	-		<u> </u>				
G	CENTER SUPPORT	1 PC	6	M4 ALLEN KEY (BALL SHAPE)	L.	1 PC			
H	BACK REST	1 PC	7	M5 ALLEN KEY (BALL SHAPE)	<u> </u>	1 PC			
I	ARM SUPPORT WOOD	2 PCS							



ASSEMBLY INSTRUCTIONS



ASSEMBLY INSTRUCTIONS



MODEL : BBT 61047T TWIN BED

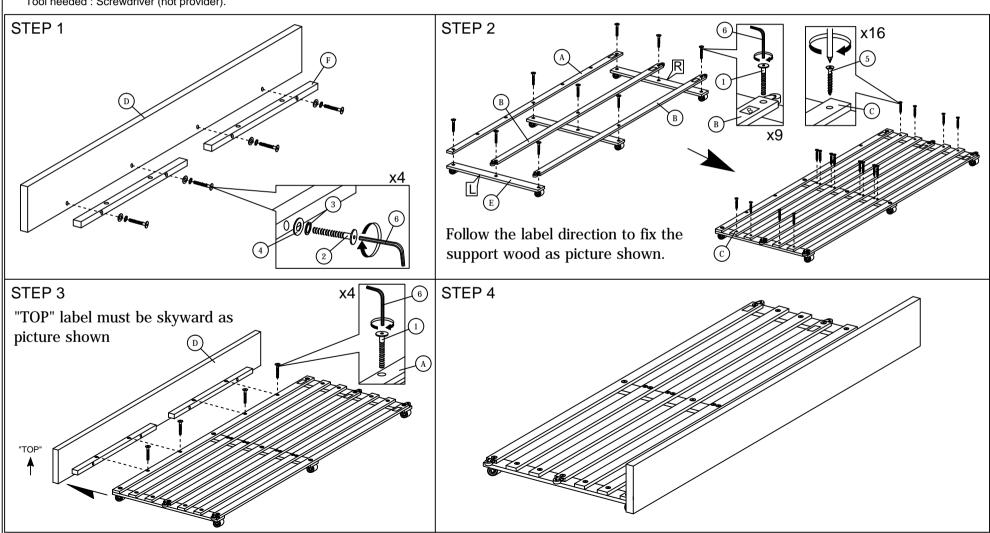
ASSEMBLY INSTRUCTIONS

Read this instruction carefully. See hardware and furniture part list for guidance. Be sure all parts are complete, before you assemble. Place all wooden furniture parts on a clean and flat soft surface to prevent from being scratched. Follow the figure to start assembling.

CAUTIONS : 1. Do not FULLY - TIGHTEN the nut or nut bolt until all nut or bolt is ready assembed. 2. Do not OVER - TIGHTEN the nut or bolt to avoid causing damages to the thread. 3. Keep all hardware parts out of reach of children.

NOTE : THE LIST AND QUANTITY SHOWN ARE FOR 1 UNIT ASSEMBLY. Tool needed : Screwdriver (not provider).

PART LIST					HARDWARE LIST
ITEM	DESCRIPTION	QTY		ITEM	DESCRIPTION
Α	SLAT	1 PC	1	1	JCBC BOLT M6 x 35mm
В	SLAT WITH TRUNDLE	2 PCS		2	JCBC BOLT M6 x 60mm
С	SLAT	4 PCS		3	M6 SPRING WASHER
D	TRUNDLE (FRONT RAIL)	1 PC		4	M6 FLAT WASHER
Е	TRUNDLE SUPPORT WOOD (FRONT RAIL)	3 PCS		5	WOOD SCREW M4 x 38mm
F	TRUNDLE SUPPORT (FRONT RAIL)	2 PCS		6	M4 ALLEN KEY (BALL SHAPE)



4 PCS

0

0

QTY 13 PCS

4 PCS

4 PCS

16 PCS